Environment and green economy

REGIONE MARCHE

Urban cycling

Km **of cycle paths per 100 sq.km** of municipal area in provincial capital cities

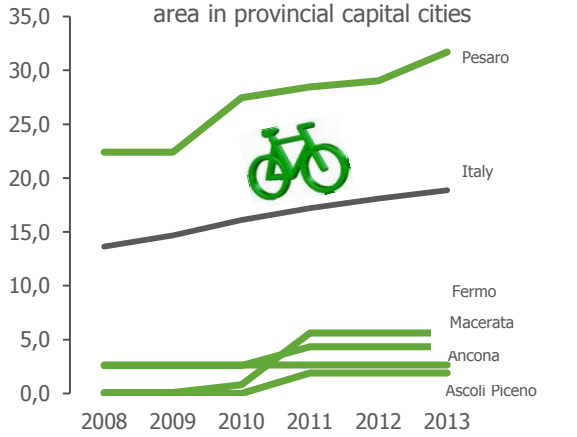

Source: ISTAT

Waste

Separate waste collection
Marche
(thousands of tons)

2010 - 2013

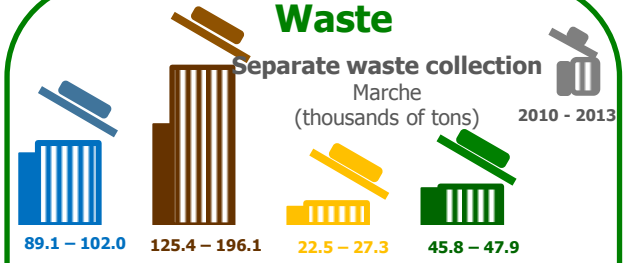

separate waste collection % of total waste

Source: ISPRA

Renewable energy

Electricity generation from renewable sources
Marche 2013

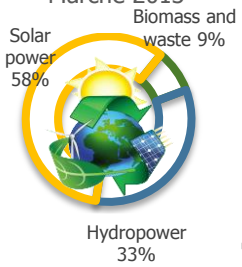

% of electricity consumption covered by renewable sources
Marche

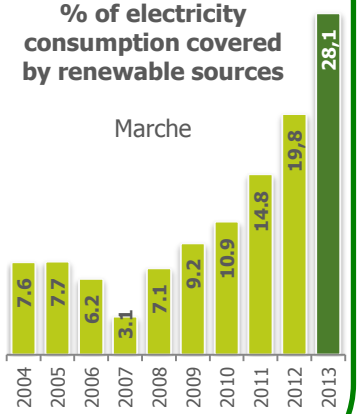

Source: Terna

Passenger cars

Number **of passenger cars per 1,000 inhabitants**
in provincial capital cities - 2013

Source: ACI

Water consumption

In the Marche
176 milion m³ of water were **withdrawn** in 2012

Of these **22.9%** were made **potable**

165 milion m³ were **fed** into the distribution networks

117 milion m³ were **supplied** by the distribution networks

Network efficiency

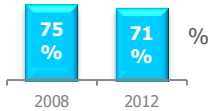

% of water supplied to users of total fed

Source: ISTAT

Urban green

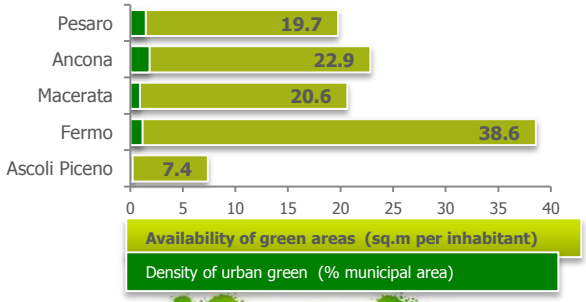

Source: ISTAT